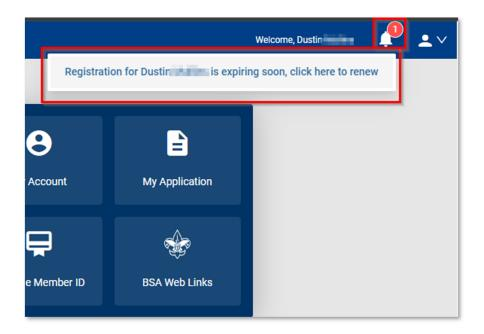
BSA Registration Renewal – DRAFT

2/15/2024

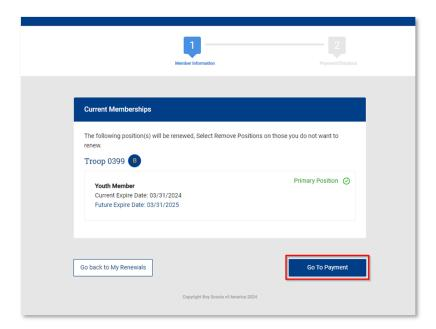
In August 2023, all BSA registrations changed to 12 months. Parents and leaders can renew their registration online two months before the membership expires.

My. Scouting displays a reminder notice in the upper right upon login when your registration is due to renew within two months. An email membership renewal notice is also sent with a link that can be used.

Click on the Notice icon to open the renewal page.

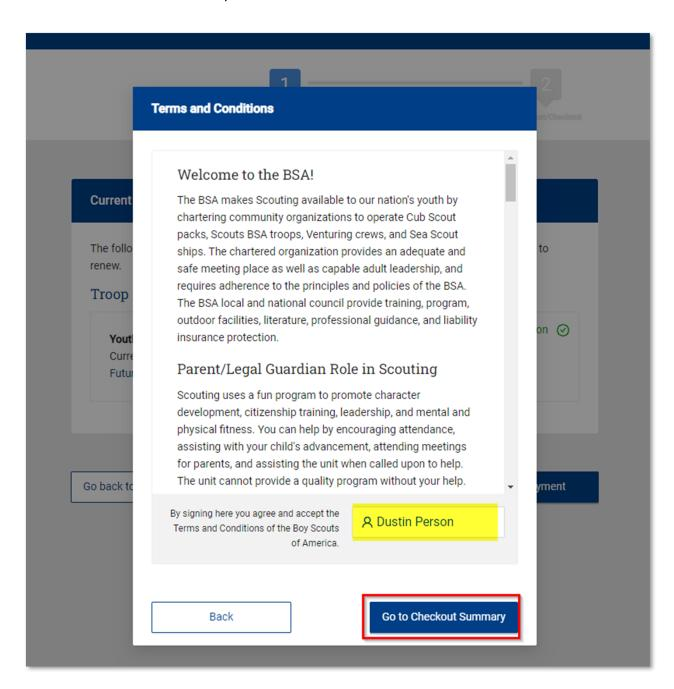


Review to ensure everything looks correct, then click on the "Go To Payment" button.



You will be prompted to sign and agree to the BSA Terms and Conditions, just like you did when you joined the BSA. (Please review before signing).

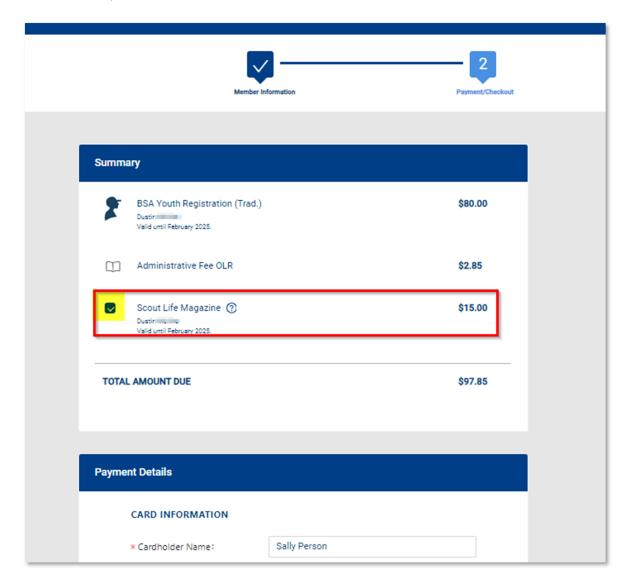
Click on "Go To Checkout Summary."



The checkout page shows the fees to pay and allows you to adjust the Scout Life Magazine Subscription.

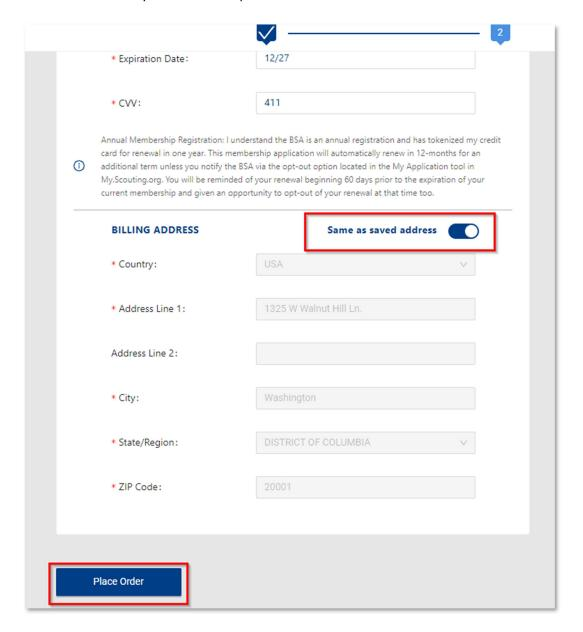
NOTE: The default is to subscribe. You will need to "uncheck" the box if you do not wish to subscribe.

Proceed to enter your Credit Card information.



The payment process will default to the billing address record on file. Please check this. If the Credit Card has a different address, you can change it.

Click on "Place Order" and your membership is now renewed.



Once the Credit Card process is completed, your receipt will show. Click on the "Complete Registration" Tab at the bottom and you will be directed back to your applications in My.Scouting.

